Growth Rates for Illinois and MSAs 1990-2003

IEO Report 2003-3

Presentation by the Illinois Economic Observatory



R E A L

Introduction

•Analysis presented here focuses on the growth experience for Illinois

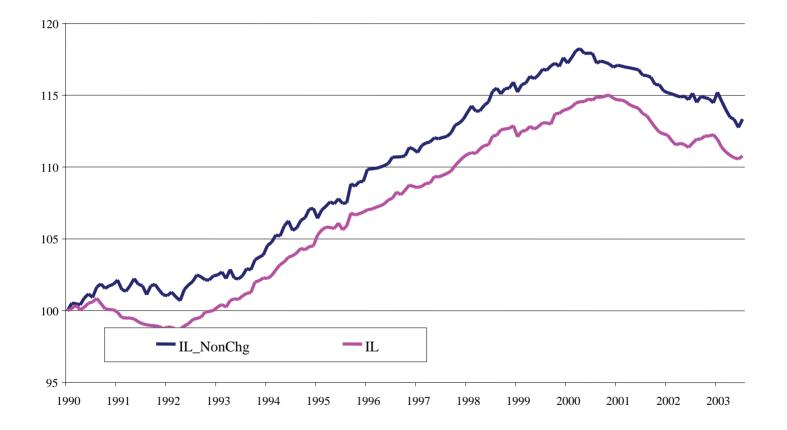
- •Including Chicago Metropolitan region
- •Excluding Chicago Metropolitan region
- •Data at substate level less comprehensive only a few sectors available
- •Second part examines MSA experience

Total Non-Farm Employment

•Growth rates in Rest of Illinois (Illinois without Chicago) consistently above those for the Chicago region

•Caution needs to be exercised in interpretation since two parts of the state are interdependent

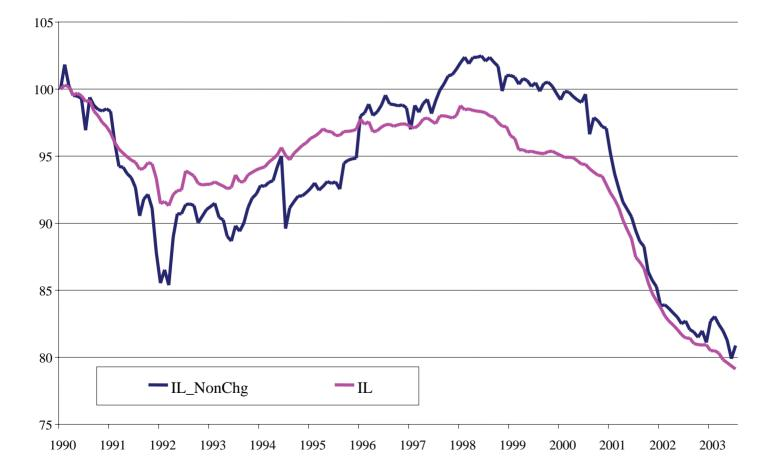
IL and IL-NonChicago -- Total NonFarm



Manufacturing Employment

- •A tale of three regimes:
- •Through 1996 Chicago influence generates growth rates above rest of the state
- •1996-2001 Rest of the state out-performs Chicago
- •2001-present two regions move in parallel

IL and IL-NonChicago -- Manufacturing

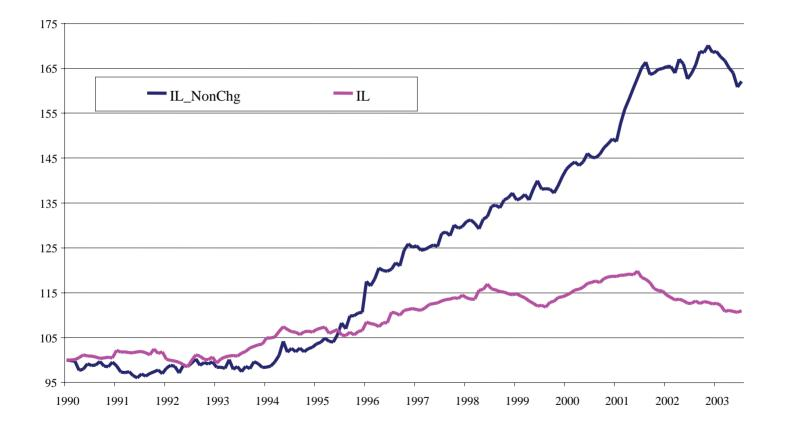


Information Employment

- •A tale of two regimes:
- •Through mid 1995 Chicago influence generates growth rates above rest of the state

•1995- present Rest of the state out-performs Chicago

IL and IL-NonChicago -- Information



Total Nonfarm Employment by MSA

- •Variety of experiences
- •Above state average growth rates

•Bloomington-Normal, Kankakee, Rockford, Peoria

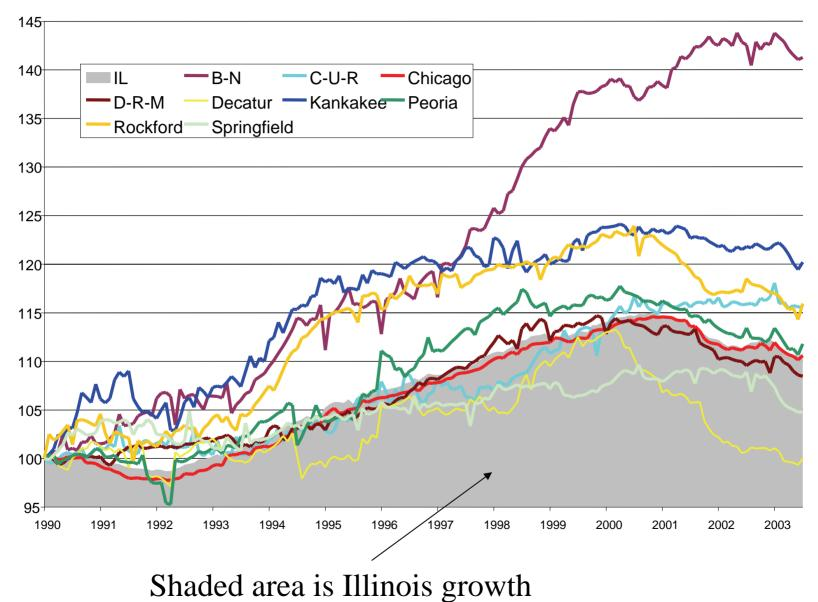
•Note: B-N's rate strongly influenced by 400% increase in informatics (from 1,000 to over 4,000 employees)

•About the state average

•Chicago, Davenport-Rock Island-Moline, Champaign-Urbana

- •Below the state average
 - •Springfield, Decatur

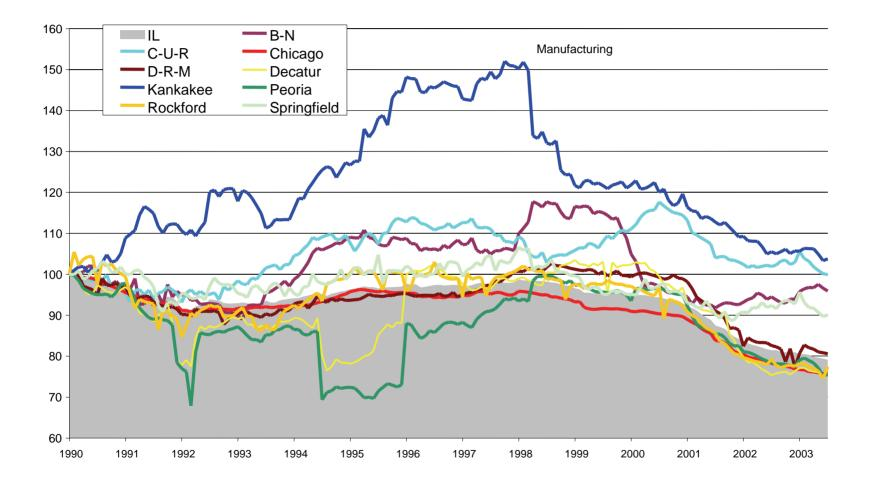
Total Non-farm



Manufacturing Employment by MSA

- •Kankakee "bright spot" grew the most, declined the least
- •Decatur and Peoria (impact of Cat strike evident) perform least well
- •Bloomington-Normal affected by decline in auto production

Manufacturing by MSA



Information Employment

•Little differentiation except for Bloomington-Normal

•As noted, the base of 1,000 jumped to over 4,000 employees

Information by MSA

